A1 Microwave


Web: http://www.A1Microwave.com Email: sales@A1Microwave.com



where design meets manufacturing

Flexible waveguide and Couplers

Flexible waveguide part number generation for quote and ordering purposes on page 2




A1 Microwave Waveguide's Division manufacture

Flexible waveguide with or without jacket A wide range of single and multiple cross guide couplers Non directional couplers







A1 Microwave, Waveguide Division Precision waveguide components. Build to print manufacturing. A1 Microwave

Web: http://www.A1Microwave.com Email: sales@A1Microwave.com



where design meets manufacturing

Flexible waveguide

Flexible waveguide part number generation for quote and ordering purposes

Flange code, standard is plain

													<u>Standard 15 plain</u>				
WR code								PD	CF	CG		UB	РВ	UA	PA		UG
							Rectangular		Rectangular			Square		Round			Provide
Waveguide definition Ty			Typical ope	erating	Internal di	mensions	Plain	O-ring	Plain	O-ring		Plain	O-ring	Plain	O-ring		full UG
WG	WG R WR		range (GHz)		(mm)			grooved		grooved	Number		grooved		grooved	Number	number
							6 / 8 / 10 Hole		6 / 8 / 10 Hole		of holes	4 Hole		6 / 8 Hole		of holes	on order
10	32	284	2.6	3.95	72.140	34.040	UDR 32	PDR 32	CPR 284F	CPR 284G	10			UAR 32	PAR 21	8	
11A	40	229	3.3	4.9	58.170	29.083	UDR 40	PDR 40	CPR 229F	CPR 229G	10			UAR 40	PAR 40	8	
12	48	187	3.9	6.0	47.550	22.149	UDR 48	PDR 48	CPR 187F	CPR 187G	8			UAR 48	PAR 48	8	
13	58	159	4.6	7.1	40.390	20.193	UDR 58	PDR 58	CPR 159F	CPR 159G	8			UAR 58	PAR 58	6	
14	70	137	5.3	8.2	34.850	15.799	UDR 70	PDR 70	CPR 137F	CPR 137G	8			UAR 70	PAR 70	6	
15	84	112	6.6	10.0	28.499	12.624	UDR 84	PDR 84	CPR 112F	CPR 112G	6	UBR 84	PBR 84				
16	100	90	8.2	12.5	22.860	10.160	UDR 100	PDR 100	CPR 90F	CPR 90G	6	UBR 100	PBR 100				
17	120	75	9.8	15.0	19.050	9.525	UDR 120	PDR 120				UBR 120	PBR 120				
18	140	62	11.9	18.0	15.799	7.899	UDR 140	PDR 140				UBR 140	PBR 140				
19	180	51	14.5	22.0	12.954	6.477						UBR 180	PBR 180				
20	220	42	17.6	26.7	10.668	4.318						UBR 220	PBR 220				
21	260	34	21.7	33.0	8.636	4.318						UBR 260	PBR 260				
22	320	28	26.4	40.0	7.112	3.556						UBR 320	PBR 320				

Flange material code, standard is Brass B for Brass

A for Silver plated Aluminium

Paint finish code, standard is Black and fitted with a heatshrink jacket B for Matt black epoxy 80/161 (DTD 5555A) Scheme III

- W for Gloss white two pack polyurethane
- G for NATO Green Infra Red Reflective Matt
- U for passivated unpainted



Straight is standard

Pre-formed flexi bend and flex twist and specials available on request

Part number is made up from the following information

FL - "WR code" - "Flange code" - "Length in mm" - "Material code" - "Paint finish code" Example : ST-137-UD/PD-350-B-B

for a Flexible in WR137 with UDR 70 + PDR 70 flanges 350 mm long with brass flanges and painted black

A1 Microwave, Waveguide Division Precision waveguide components. Build to print manufacturing.

A1 Microwave

Web: http://www.A1Microwave.com Email: sales@A1Microwave.com



where design meets manufacturing

A1 Microwave, is internationally recognised for innovative design and manufacturing procedures.

The Company acquired JMD Technologies in 2010 which had an established credibility in Precision Waveguide Component and Sub-Assembly production - WG 6 (WR 650) to WG 22 (WR 28), and has been manufacturing since 1990.

We supply specialist, non-standard items to the Defence, Aerospace, Marine, Satellite Communications, Commercial and High Power segments of the Markets.

Our Expertise covers 'Build to Print' from customers drawings through Design, Manufacture & Test up to 50 GHz.

Our Designs are appropriate to the clients individual specification.

Production is in a tightly controlled environment, utilising the latest CNC Milling and Turning facilities, Bending, Brazing and Assembly.

A1 Microwave have invested in our Quality Control Systems, equipment and procedures so as to meet the most rigorous of customer requirements, as part of this process we operate an ISO 9001:2000 Certified QA system.

We are always pleased to advise on and discuss your requirements.



Using the latest in CNC Machines, of which the majority have four axis capability, **A1 Microwave's Waveguide Division** possesses a sophisticated and flexible facility, which is able to address the most complex, high tolerance components, manufactured to the finest tolerances.


A1 Microwave Ltd is a forward looking company with an active development programme and proven track record in product excellence.

We are committed to producing a specific response to your requirements and look forward to hearing from you.



Our expertise includes brazing of Aluminium and Copper based Alloys, which allow complex components and sub-assemblies to be produced to exceptionally high standards.





Our Brazing department has been established to meet BS1723 and MIL-B-7883 standards, thereby allowing the most demanding requirements to be fulfilled.



Our CNC milling and Turning facilities Are capable of producing complex,

> our precision Waveguide Bending capability offer a

high tolerance components which when combined with

versatile and sophisticated manufacturing facility.

A1 Microwave, Waveguide Division Precision waveguide components. Build to print manufacturing.